

HFP01SC

Self-calibrating heat flux sensor[™]

HFP01SC self-calibrating heat flux sensorTM is a heat flux sensor for use in the soil. It offers the best available accuracy and quality assurance of the measurement. The on-line self-test verifies the stable performance and good thermal contact of sensors that are buried and cannot be visually inspected and taken to the laboratory for recalibration. The self-test also includes self-calibration which compensates for measurement errors caused by the thermal conductivity of the surrounding soil (which varies with soil moisture content), for sensor non-stability and for temperature dependence.



Figure 1 HFP01SC self-calibrating heat flux sensor. The opposite side has a blue coloured cover.



Figure 2 HFP01SC is used in soil heat flux measurements in high-accuracy surface energy flux experiments

Introduction

HFP01SC measures soil heat flux in W/m². It is used when the highest level of quality assurance and a high measurement accuracy are required. In essence, HFP01SC is a combination of a heat flux sensor and a film heater. The heat flux sensor output is a voltage signal that is proportional heat flux through the sensor. At a regular interval the film heater is activated to perform a self-test (see figure 4). The self-test results in a verification of sensor contact to the soil and in a new sensitivity that is valid for the circumstances at that moment. The latter is called self-calibration. Implicitly also cable connection, data acquisition and data processing are tested. The result is a much improved accuracy & quality assurance of the measurement relative to measurements with conventional sensors such as model HFP01. Soil heat flux sensors are preferably left in the soil for as long as possible, so that the soil properties become representative of the local conditions. Using self-testing, the user no longer needs to take sensors to the laboratory to verify their stable performance. A typical measurement location is equipped with 2 or more sensors for good spatial averaging.

Unique features and benefits

- low thermal resistance
- large guard area (required by the ISO 9869 standard)
- low electrical resistance (low pickup of electrical noise)
- high sensitivity (good signal to noise ratio in low-flux environments)
- robustness, including a strong cable (essential for permanently installed sensors)
- IP protection class: IP67 (essential for outdoor application)
- incorporated film heater for self-testing

Copyright by Hukseflux. Version 1808. We reserve the right to change specifications without prior notice Page 1/3. For Hukseflux Thermal Sensors go to www.hukseflux.com or e-mail us: info@hukseflux.com



Suggested use

 high-accuracy scientific measurement of soil heat flux, with a high level of data quality assurance

Measurement and control

Requirements for data acquisition and control:

- for heat flux: one millivolt measurement
- for heater current: one current measurement (or voltage over a current sensing resistor)
- for switching the heater current on and off: one relay with 12 VDC nominal output

Calibration

HFP01SC calibration is traceable to international standards. The factory calibration method follows the recommended practice of ASTM C1130.

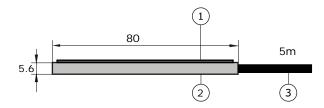


Figure 3 HFP01SC self-calibrating heat flux plate: (1) film heater, (2) heat flux sensor plus passive guard, (3) $2 \times cable$, standard length is $5 \times cable$ m (optionally longer cable). Total sensor thickness including heater and covers is $5.6 \times 10^{-3} \times cable$ m (6 $\times 10^{-3} \times cable$ exit from sensor). Dimensions in $\times 10^{-3} \times cable$

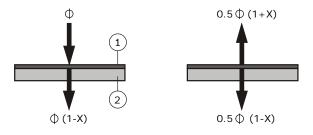


Figure 4 Explanation of the self-calibration: on the left, the heat flux sensor (2) measures a soil heat flux Φ . This flux is subject to a measurement error - X, the deflection error which depends on the thermal conductivity of the soil compared to that of the sensor and its thermal contact to the soil. On the right, during the self-test the film heater (1) is switched on to generate a known electrically generated heat flux. As a first approximation, the division of the total heat flux between downward flux through the sensor and upward flux contains the same (1-X) term that also characterises the deflection error. The signal level during the self-test, multiplied by 2, is used for selfcalibration. The newly measured sensitivity compensates for the deflection error, and also for temperature dependence of the sensitivity and nonstability of the sensor.

HFP01SC specifications

Measurand heat flux On-line functionality testing self-test including self-calibration $8 \times 10^{-4} \text{ m}^2$ Sensing area $81 \times 10^{-4} \text{ K/(W/m}^2)$ Sensor thermal resistance -2000 to 2000 W/m² Measurement range 60 x 10⁻⁶ V/(W/m²) Sensitivity (nominal) Rated operating temperature range -30 to +70 °C IP protection class **IP67** 100 Ω ± 10 % Film heater resistance Film heater rated power supply 9 to 15 VDC Interval between self-tests 6 hr Heating interval duration 180 s Power consumption 0.02 W daily average Standard cable length 2 x 5 m Options longer cable length

Options

 longer cable (2 x), in multiples of 5 m, cable lengths above 20 m in multiples of 10 m

(10, 15, 20, 30, 40 m)

See also

- in case a less accurate measurement is sufficient, consider model HFP01
- view our complete range of heat flux sensors

About Hukseflux

Hukseflux Thermal Sensors offers measurement solutions for the most challenging applications. We design and supply sensors as well as test & measuring systems, and offer related services such as engineering and consultancy. With our laboratory facilities, we provide testing services including material characterisation and calibration. Our main area of expertise is measurement of heat transfer and thermal quantities such as solar radiation, heat flux and thermal conductivity. Hukseflux is ISO 9001:2008 certified. Hukseflux sensors, systems and services are offered worldwide via our office in Delft, the Netherlands and local distributors.

Interested in this product?
E-mail us at: info@hukseflux.com



HFP01SC outperforms competing models: how?

HFP01SC is the world's market leading model for soil heat flux measurement with self-test. Purchasing a HFP01SC is a good investment in accurate and stable measurement.

NSEFLU

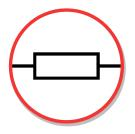


World market leader

HFP01SC is on the market for more than 15 years and used by the vast majority of meteorological surface flux measurement networks.



Low disturbance: small thermal resistance HFP01SC is 5.6 mm thick, but thanks to its ceramicsplastic composite body it is thermally thin. Its thermal resistance is comparable to 1.6 mm normal plastic, causing little disturbance of the undisturbed heat flux.



Corrosion-proof plastic cover protecting the complete sensor



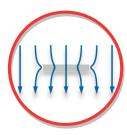
Selft-test: no need to dig it up HFP01SC's are typically buried; using the self-test you do not need to dig it up for re-calibration





Sensitive area with thermal spreader

A passive guard, i.e. a non-sensitive part around the sensor is essential to avoid errors due to edge effects, HFP01SC includes guard according to ISO 9869. Competing models often have sensitive parts running to the edge of the sensor, resulting in large potential measurement errors.



Ceramic plastic composite body, equivalent thickness in plastic 1.6 mm



Durable: sturdy "student and installer-proof" connection

HFP01SC's cables to sensor connection is glued, and withstands rough handling and repeated installations typical for building applications. Student and installer-proof! Competing sensors often have wire connections on weak solder pads.

Passive guard area, reducing deflection errors, also used for mounting

HEAT FLUX PLAT

Best paperwork

Hukseflux has the paperwork covered; HFP01 is provided with formally traceable calibration certificates. We calibrate in accordance with ASTM C1130.

